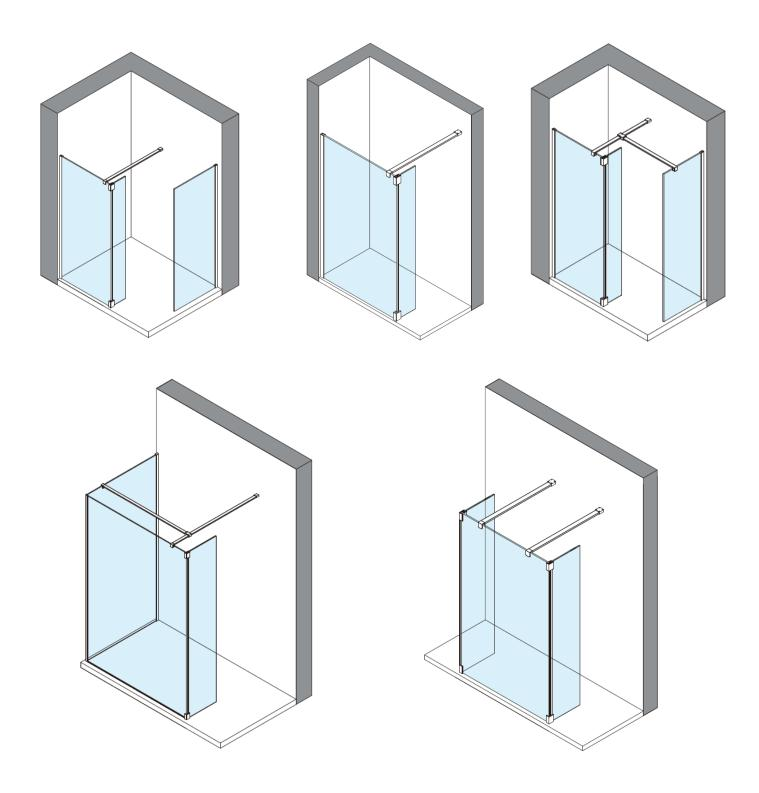
Measurements in millimetres mm Information updated March 2021 Tel 0345 873 8840



GALLERY 10 10mm Toughened Safety Glass **Fixed Deflector Panel**







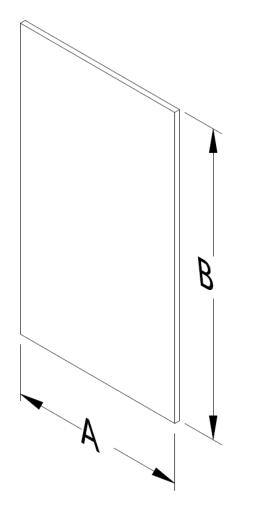


UK CE BS EN 14428


Toughened Glass Strong and safe

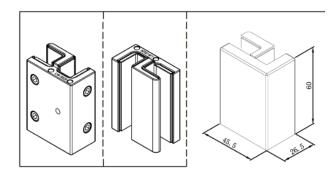
Protective Finish Lifetime Guarantee Easy to clean Peace of mind





CODE	Α	В
	mm	mm
GR030010CF	295	1997
GR040010CF	395	1997





CODE	Gallery 10	Size w x h x d
	Colour	mm
GRBRACKF	Brushed Brass	26.5 x 45.5 x 60
GRBRACKMB	Matt Black	26.5 x 45.5 x 60
GRBRACKPSS	Polished Stainless Steel	26.5 x 45.5 x 60
GRBRACKPSS	Brushed Stainless Steel	26.5 x 45.5 x 60
GRBUBBLESEAL	Clear PVC	1880 length





Easy to clean



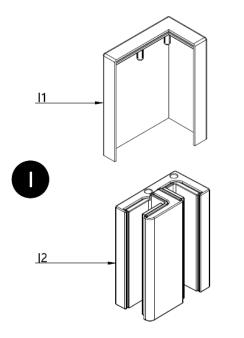


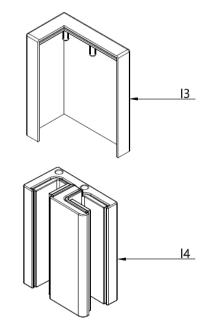
Polished Stainless

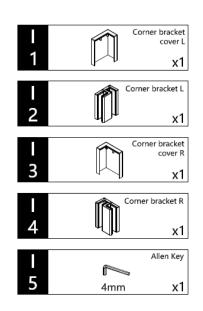
Brushed Stainless

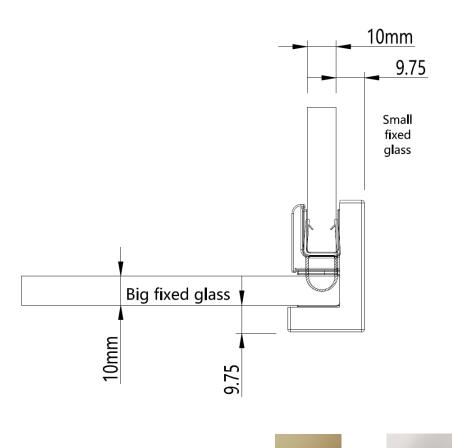
Matt Black

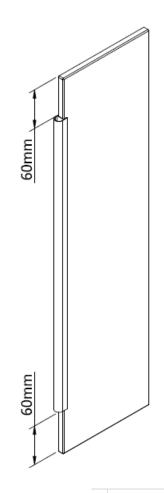




















Brushed Brass

Polished Stainless

Brushed Stainless

Matt Black

Toughened Glass Strong and safe

Easy to clean

Protective Finish Lifetime Guarantee Peace of mind



GALLERY 10 Fixed Walk In Panels Bracing Bar Options



Glass to Wall Bracing Bar 1200mm long. Can support panels up to 1400mm.



Glass to Ceiling Bracing Bar 600mm long. Can support panels up to 1000mm.




T Bracing Bar 1200 x 1200mm. Can support panels up to 1000mm.













Brushed Brass

Polished Stainless

Brushed Stainless

Matt Black

Toughened Glass Strong and safe

Protective Finish Lifetime Guarantee Easy to clean

Peace of mind