PRODUCT DATA SHEET





PRODUCT CODE

SE1000SDOB+

RANGE

SVELTE

DESCRIPTION

1000mm S Basin Unit Onyx Black

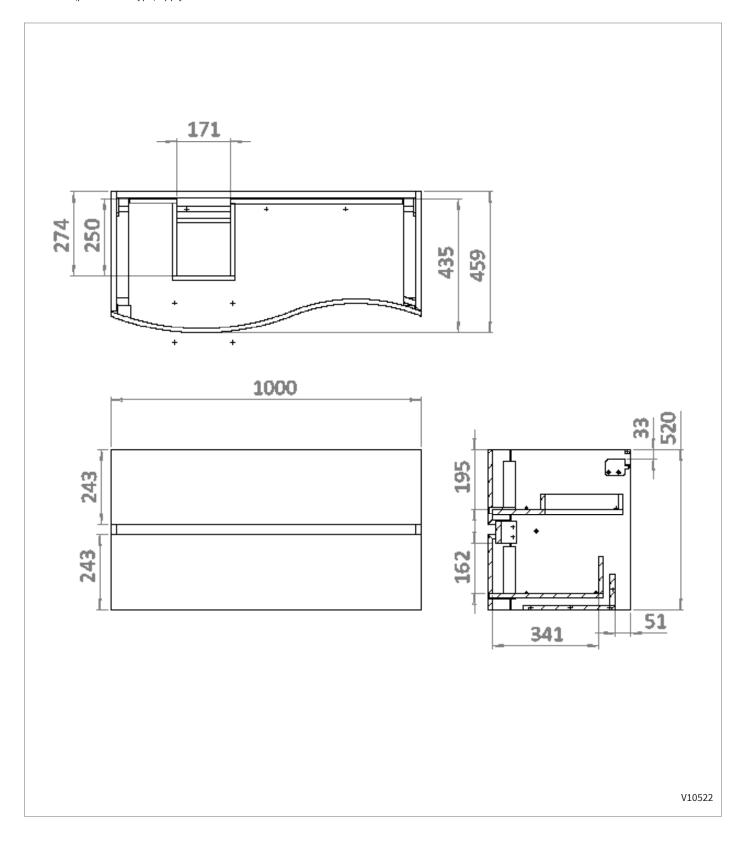
COLOUR	Onyx Black	
COLOUR CODE/ REFERENCE	Crosswater Exclusive	
MATERIAL	16mm and 18mm MDF/MFC	
	Solvent Free Acrylic Lacquer	
STANDARDS	EN 13986	
STANDARDS	EN 14749	
INSTALLATION TYPE	Wall-Mounted	
DRAWER BOX	Textile Finish MFC Concealed Runners	
DRAWER RUNNERS	BLUM Tandem Box - Soft Close Pull To Open	
DRAWER EXTENSION	Full Extension	
DRAWER ADJUSTMENT	3 Way	
DRAWER CAPACITY	30kg	
WALL HANGERS	CAMAR With Safety Lock - Factory Fitted	
	120kg Load Capacity On A Solid Wall	
	3 Way Adjustment	
WEIGHT	45kg	
WARRANTY	10 Years	



TECHNICAL DIMENSIONS

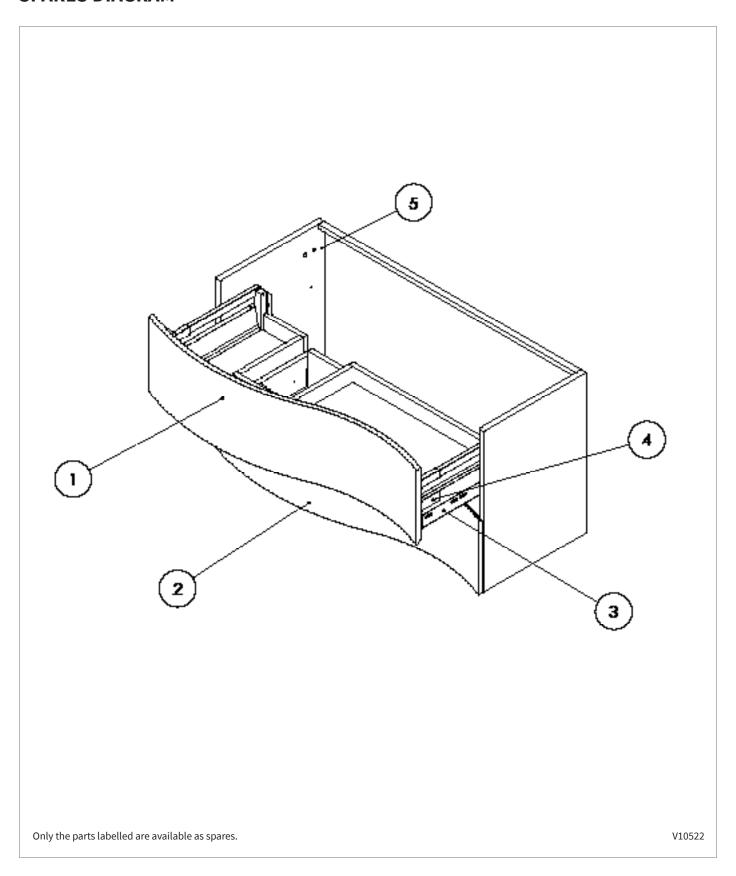
Dimensions in mm unless otherwise specified.

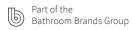
Tolerances (per material type) apply.





SPARES DIAGRAM







SPARES DIAGRAM

NUMBER	PART CODE	DESCRIPTION
1	TDF_100SEDGA	Top Drawer Front from SE1000SDGA+
	TDF_100SDSG	Top Drawer Front from SE1000SDSG+
	TDF_100SEDWG	Top Drawer Front from SE1000SDWG+
	TDF_100SEDAW+	Top Drawer Front from SE1000SDAW+
	TDF_100SEDOB+	Top Drawer Front from SE1000SDOB+
	TDF_100SDCO+	Top Drawer Front from SE1000SDCO+
2	BDF_100SEDGA	Bottom Drawer Front from SE1000SDGA+
	BDF_100SEDSG	Bottom Drawer Front from SE1000SDSG+
	BDF_100SEDWG+	Bottom Drawer Front from SE1000SDWG+
	BDF_100SEDAW+	Bottom Drawer Front from SE1000SDAW+
	BDF_100SEDOB+	Bottom Drawer Front from SE1000SDOB+
	BDF_100SDCO+	Bottom Drawer Front from SE1000SDCO+
3	RUNNERS_SVELTE	Drawer Runners from the Svelte Furniture
4	SECLIPS	Svelte Drawer Covers x4
5	WB897ASZ16070	Wall Bracket x2

We recommend purchasing the top and bottom drawer fronts for the following codes to ensure the continuity of the naturally formed veneer pattern: American Walnut

Castilla Oak

Grey Ash

Only the parts labelled are available as spares.

V10522