# **PRODUCT DATA SHEET**





#### **PRODUCT CODE**

LI135DNC

#### **RANGE**

Limit

#### **DESCRIPTION**

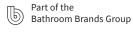
Limit 3H Basin Set Deck Mounted Chrome

### WEBSITE LINK Click Here

CATEGORY	Brassware
WARRANTY DETAILS	15 Years
COLOUR	Chrome
FINISH APPLICATION	Electroplated
PRIMARY MATERIAL	Brass
INSTALL TYPE	Wall Mounted
PRODUCT HEIGHT MM	132
PRODUCT DEPTH MM	191
PRODUCT NET WEIGHT KG	2.3
STANDARDS	BS EN 200:2008

MINIMUM PRESSURE (BAR)	1
MAX WORKING PRESSURE (BAR)	5
HEADWORK	35mm Single lever ceramic cartridge
SPOUT PROJECTION	143
SWIVEL SPOUT	No
INLET CONNECTIONS THREAD	G1/2"
FLOW REGULATOR	Cache
WASTE INCLUDED	No
ANTI-SCALD	No
ENERGY SAVING	No
SHOWER HOSE & HANDSET ARE INCLUDED	No

PRESSURE (BAR)	0.2	0.5	1	2	3	4	5
PRIMARY FLOWRATE			4.02	5.03	5.44	5.77	5.79
HANDSET FLOWRATE							
MASSAGE FLOW RATE							
AIR FLOW RATE							
WIRE FLOW RATE							
WATERFALL FLOW RATE							
MIST FLOW RATE							
HANDSPRAY FLOW RATE							

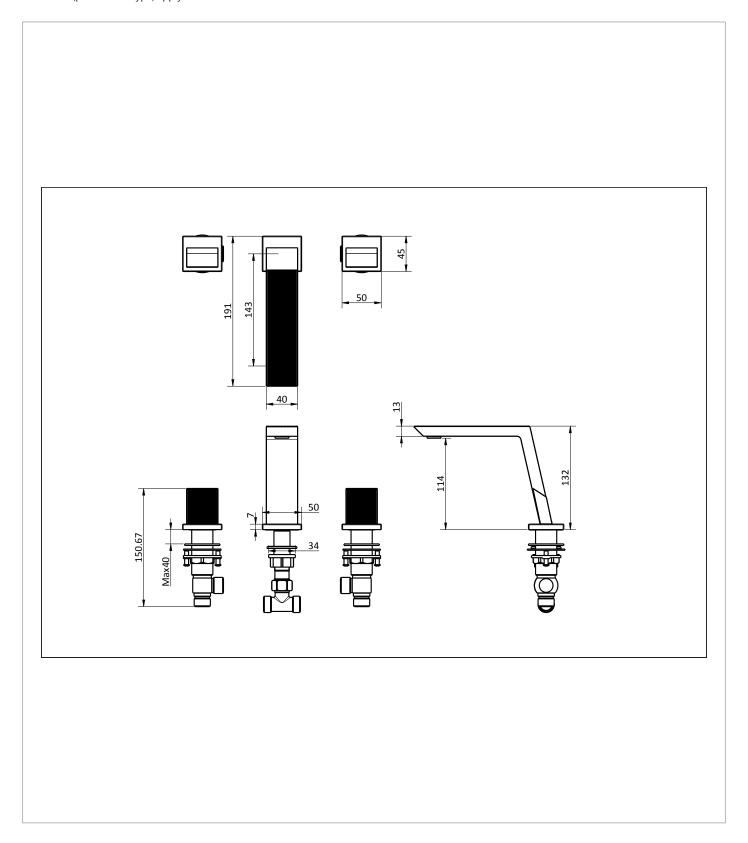




# **TECHNICAL DIMENSIONS**

Dimensions in mm unless otherwise specified.

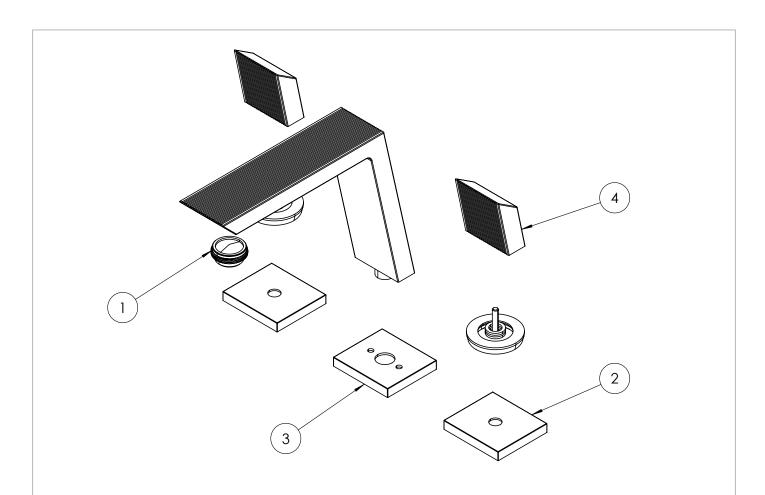
Tolerances (per material type) apply.





# **SPARES LIST**

Only the parts labelled are available as spares.



NUMBER	PART CODE	DESCRIPTION
1	821401	Limit 110/112/130/135 Aerator
2	932701C	Limit 130 & 135 On Off Plate Single Chrome
	932701F	Limit 130 & 135 On Off Plate Single Brushed Brass
	932701M	Limit 130 & 135 On Off Plate SingleMatt Black
3	932801C	Limit 130 & 135 Plate Spout Chrome
	932801F	Limit 130 & 135 Plate Spout Brushed Brass
	932801M	Limit 130 & 135 Plate Spout Matt Black
4	957301C	Limit 135 Handle Single Chrome
	957301F	Limit 135 Handle Single Brushed Brass
	957301M	Limit 135 Handle Single Matt Black