
PRODUCT DATA SHEET





PRODUCT CODE

CADBSFC1150

RANGE

Clear 6

DESCRIPTION

Clear 6 Double Panel Fully Folding Bath Screen 1150 Brushed Brass

WEBSITE LINK Click Here

CATEGORY	Showering
WARRANTY DETAILS	Lifetime
COLOUR	Brushed Brass
FINISH APPLICATION	Anodised
PRIMARY MATERIAL	Glass
INSTALL TYPE	Wall Mounted
PRODUCT WIDTH MM	1150
PRODUCT HEIGHT MM	1500
PRODUCT NET WEIGHT KG	0
STANDARDS	EN14428

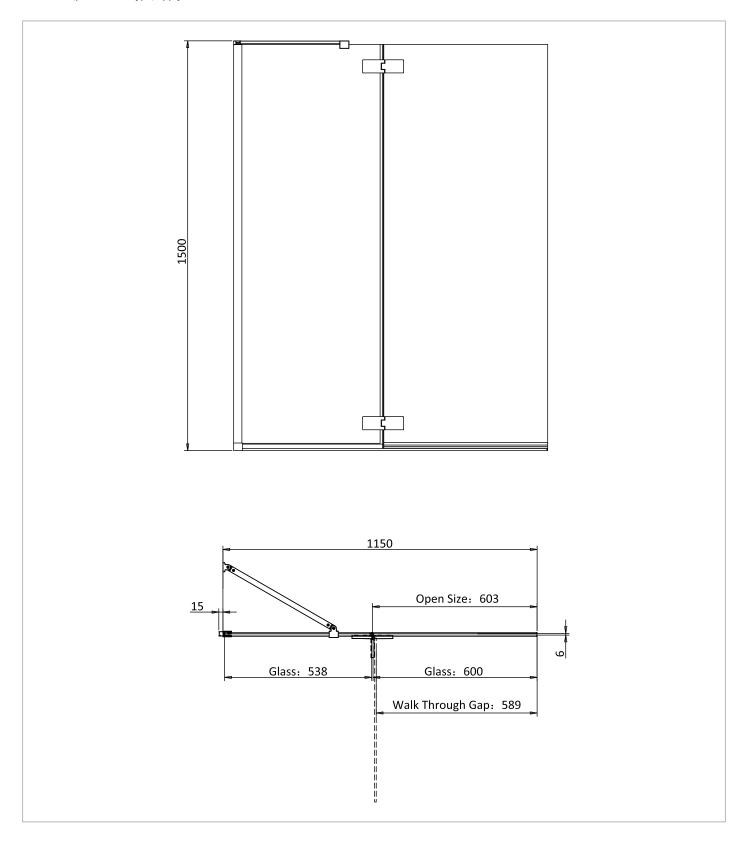
HANDING SHOWERING	Universal
GLASS THICKNESS	6mm
EASY CLEAN	Yes
MAGNETIC DOOR STRIPS	No
POWER SHOWER PROOF	No
NUMBER OF DOORS	1
SOFT CLOSING DOORS	No
SAFETY GLASS	Yes
REMOVABLE SEALS	Yes
QUICK RELEASE ROLLERS	No
WET ROOM COMPATIBLE	Yes
DOOR A INFORMATION	Bath screen
DOOR ADJUSTMENT	1150-1170



TECHNICAL DIMENSIONS

Dimensions in mm unless otherwise specified.

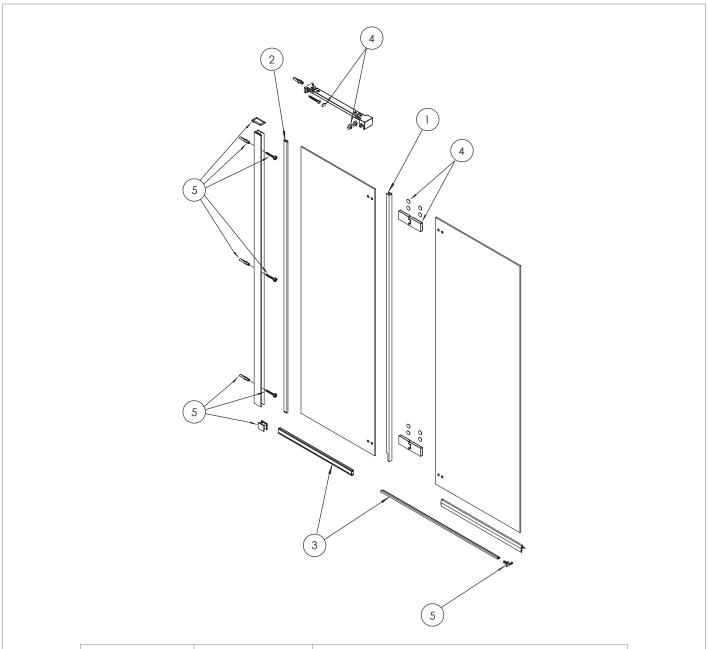
Tolerances (per material type) apply.





SPARES LIST

Only the parts labelled are available as spares.



NUMBER	PART CODE	DESCRIPTION
1	CA600036	Clear 6 Moving Door Seal CADBSFC1150
2	CA600037	Clear 6 Vertical Seals C&N for CADBSFC1150
3	CA600038F	Clear 6 Parts M & O for CADBSFC1150
4	CA600039F	Clear 6 F, H , I & J for CADBSFC1150
5	CABATHPACK4F	Clear 6 Install Pack CADBSFC1150

